2023 Annual Agency Profile - Duplin County (NTD ID 40915)

 Mailing Address:
 224 SEMINARY ST KENANSVILLE, NC

 Website:
 http://www.duplincountync.com

 Service Consumed

		Annual Unlinked Trips (UPT)	38,784
Asse	ets	Service Supplied	
Revenue Vehicles	14	Annual Vehicle Revenue Miles (VRM)	514,919
Service Vehicles		Annual Vehicle Revenue Hours (VRH)	18,430
Facilities	1	Vehicles Operated in Maximum Service (VOMS)	10

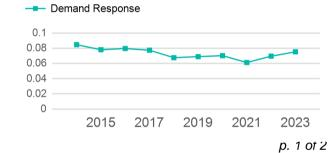
Modal Characteristics

Mode	Annual Unlinked Passenger Trips	Directly Operated VOMS	Purchased Transportation VOMS	Annual Vehicle Revenue Miles	Annual Vehicle Revenue Hours
Demand Response	38,784	10	0	514,919	18,430
Total	38,784	10	0	514,919	18,430

Metrics Service Effic		Efficiency	Serv	ice Effectiveness	
Mode	OE per VRM	OE per VRH	UPT per VRM	UPT per VRH	OE per UPT
Demand Response	\$1.84	\$51.29	0.1	2.1	\$24.37
Total	\$1.84	\$51.29	0.1	2.1	\$24.37

Operating Expenses per Vehicle Revenue Mile Demand Response \$25.00 \$20.00 \$15.00 \$10.00 \$5.00 \$0.00 2015 2017 2019 2021 2023





2023 Annual Agency Profile - Duplin County (NTD ID 40915)

2023 Funding Breakdown

Funds Expended

Summary of Operating Expenses (O

Mode

Total

Demand Response

Operating

Expenses

\$945,313

\$945,313

Sources of Operating Funds Expended

Total Operating	\$945.313
State Government	\$202,700
Local Government	\$2,614
Federal Government	\$549,213
Directly Generated	\$190,786

Sources of Capital Funds Expended

Directly Generated	\$0
Federal Government	\$662,648
Local Government	\$169,717
State Government	\$0

Total Capital Funds Expended \$832,365

2023 Asset Management

Transit Asset Management (TAM) Tier Tier II TAM Sponsor NTD ID 4R06

Fare

\$0

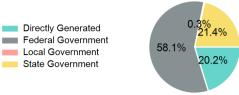
\$0

Revenues

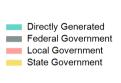
Metrics

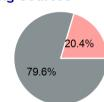
	Average Fleet
Mode	Age in Years
Demand Response	5.4

Operating Funding Sources



Capital Funding Sources





p. 2 of 2