2023 Annual Agency Profile - Gates County (NTD ID 40947)

Mailing Address:35 Medical Center RoadWebsite: www.gatescounty.govoffice2.com

Gatesville, NC

	•	
Sorv		Consumed
JEI V		COHSUITEU

Annual Unlinked Trips (UPT) 14,985

4

Assets Service Supplied

Revenue Vehicles 9 Annual Vehicle Revenue Miles (VRM) 255,287
Service Vehicles Annual Vehicle Revenue Hours (VRH) 7,874

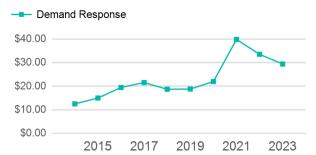
Facilities 1 Vehicles Operated in Maximum Service (VOMS)

Modal Characteristics

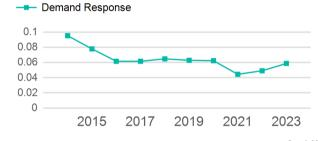
Mode	Annual Unlinked Passenger Trips	Directly Operated VOMS	Purchased Transportation VOMS	Annual Vehicle Revenue Miles	Annual Vehicle Revenue Hours
Demand Response	14,985	4	0	255,287	7,874
Total	14.985	4	0	255.287	7.874

Metrics	Service E	Service Efficiency		Service Effectiveness		
Mode	OE per VRM	OE per VRH	UPT per VRM	UPT per VRH	OE per UPT	
Demand Response	\$1.73	\$55.96	0.1	1.9	\$29.41	
Total	\$1.73	\$55.96	0.1	1.9	\$29.41	

Operating Expenses per Vehicle Revenue Mile



Unlinked Passenger Trip per Vehicle Revenue Mile



p. 1 of 2

2023 Annual Agency Profile - Gates County (NTD ID 40947)

2023 Funding Breakdown

Summary o	f Operating	Expenses	(OE)
-----------	-------------	-----------------	------

Mode

Total

Demand Response

Operating

Expenses

\$440,652

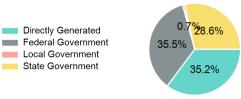
\$440,652

Sources of Operating Funds Expended

\$440,652
\$125,824
\$3,103
\$156,574
\$155,151

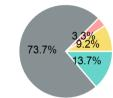
Funds Expended

Operating Funding Sources



Capital Funding Sources





Sources of Capital Funds Expended

Directly Generated	\$25,815
Federal Government	\$138,675
Local Government	\$6,231
State Government	\$17,334

Total Capital Funds Expended \$188,055

2023 Asset Management

Transit Asset Management (TAM) Tier Tier II TAM Sponsor NTD ID 4R06

Fare

\$0

\$0

Revenues

Metrics

	Average Fleet
Mode	Age in Years
Demand Response	4.1

p. 2 of 2