2023 Annual Agency Profile - Southeast Tennessee Human Resource Agency-Rural Division (NTD ID 40989)

Mailing Address: 312 RESOURCE RD Website: http://www.sethra.us

DUNLAP, TN

Revenue Vehicles

Service Vehicles

Service Consumed

Annual Unlinked Trips (UPT) 103,753

Assets

Service Supplied

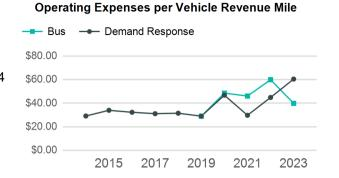
104

Annual Vehicle Revenue Miles (VRM) 1,922,504

4

Annual Vehicle Revenue Hours (VRH) 100,512

Facilities 3 Vehicles Operated in Maximum Service (VOMS) 80

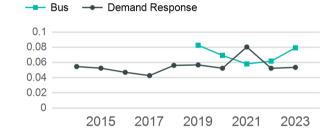


Modal Characteristics

Mode	Annual Unlinked Passenger Trips	Directly Operated VOMS	Purchased Transportation VOMS	Annual Vehicle Revenue Miles	Annual Vehicle Revenue Hours
Demand Response	101,258	79	0	1,891,036	98,368
Bus	2,495	1	0	31,468	2,144
Total	103,753	80	0	1,922,504	100,512

Metrics	Service E	Service Efficiency		Service Effectiveness		
Mode	OE per VRM	OE per VRH	UPT per VRM	UPT per VRH	OE per UPT	
Demand Response Bus	\$3.24 \$3.16	\$62.24 \$46.40	0.1 0.1	1.0 1.2	\$60.46 \$39.87	
Total	\$3.24	\$61.90	0.1	1.0	\$59.96	

Unlinked Passenger Trip per Vehicle Revenue Mile



p. 1 of 2

2023 Annual Agency Profile - Southeast Tennessee Human Resource Agency-Rural Division (NTD ID 40989)

2023 Funding Breakdown

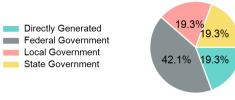
Summary of Operating Expenses (OE)

Mode	Operating Expenses	Fare Revenues
Demand Response Bus	\$6,121,999 \$99,477	\$0 \$0
Total	\$6 221 476	\$0

Sources of Operating Funds Expended

Total Operating Funds Expended	\$6,221,476
State Government	\$1,200,236
Local Government	\$1,200,256
Federal Government	\$2,620,729
Directly Generated	\$1,200,255

Operating Funding Sources



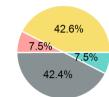
Sources of Capital Funds Expended

Directly Concreted	\$33,962
Directly Generated	
Federal Government	\$191,197
Local Government	\$33,962
State Government	\$192,008

Total Capital Funds Expended \$451,129

Capital Funding Sources





2023 Asset Management

Transit Asset Management (TAM) Tier Tier II TAM Sponsor NTD ID 4R08

Metrics

Mode	Average Fleet Age in Years
Demand Response	5.8
Bus	8.0

p. 2 of 2