2023 Annual Agency Profile - Mitchell County Transportation Authority (NTD ID 41043)

Mailing Address:

26 CRIMSON LAUREL CIR STE 3

Website: http://mitchellcounty.org/departments/transportation

BAKERSVILLE, NC

_	^		
Servi	ľ'nn	lelim	חמו
JEI VI	oo.	ıouıı	ıcu

Annual Unlinked Trips (UPT)

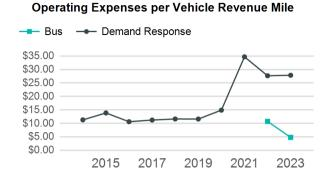
36,752

11

Service Supplied

Revenue Vehicles 16 **Annual Vehicle Revenue Miles (VRM)** 327,324 **Annual Vehicle Revenue Hours (VRH) Service Vehicles** 18,005

Vehicles Operated in Maximum Service (VOMS) Facilities

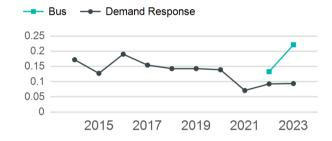


Modal Characteristics

Mode	Annual Unlinked Passenger Trips	Directly Operated VOMS	Purchased Transportation VOMS	Annual Vehicle Revenue Miles	Annual Vehicle Revenue Hours
Demand Response	26,271	10	0	279,987	15,053
Bus	10,481	1	0	47,337	2,952
Total	36,752	11	0	327,324	18,005

Metrics	Service E	Efficiency	Serv	vice Effectivenes	SS
Mode	OE per VRM	OE per VRH	UPT per VRM	UPT per VRH	OE per UPT
Demand Response Bus	\$2.61 \$1.07	\$48.64 \$17.09	0.1 0.2	1.7 3.6	\$27.87 \$4.81
Total	\$2.39	\$43.46	0.1	2.0	\$21.29

Unlinked Passenger Trip per Vehicle Revenue Mile



p. 1 of 2

2023 Annual Agency Profile - Mitchell County Transportation Authority (NTD ID 41043)

State Government **Total Operating**

Funds Expended

2023 Funding Breakdown

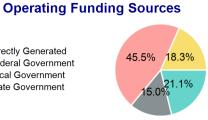
Summary	of (Operating	Expenses ((OE)
---------	------	------------------	-------------------	------

Sources of Operating Funds Expended Directly Generated \$165,505 Federal Government \$117,210 **Local Government** \$356,457

Directly Generated Federal Government Local Government State Government

\$143,395

\$782,567



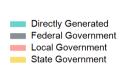
Mode	Operating Expenses	Fare Revenues
Demand Response	\$732,124	\$0 \$0
Bus	\$50,443	\$0
Fotal	\$782,567	\$0

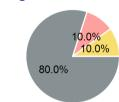
Sources of Capital Funds Expended

Directly Generated	\$0
Federal Government	\$6,437
Local Government	\$807
State Government	\$804

Total Capital Funds Expended \$8,048

Capital Funding Sources





2023 Asset Management

Transit Asset Management (TAM) Tier Tier II **TAM Sponsor NTD ID** 4R06

Metrics

Mode	Average Fleet Age in Years
Demand Response	5.5
Bus	3.0

p. 2 of 2