2023 Annual Agency Profile - Semcac (NTD ID 50428)

Annual Vehicle Revenue Hours (VRH)

26,083

Mailing Address:204 S ELM STWebsite: https://rhtbus.com/RUSHFORD, MN

		Service Consumed	Service Consumed	
		Annual Unlinked Trips (UPT)	50,969	
Assets		Service Supplied		
	16	Annual Vehicle Revenue Miles (VRM)	281,847	

Facilities Vehicles Operated in Maximum Service (VOMS) 13

Revenue Vehicles

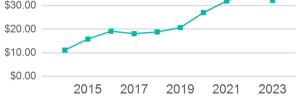
Service Vehicles

Modal Characteristics

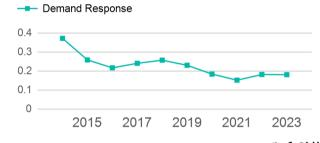
Mode	Annual Unlinked Passenger Trips	Directly Operated VOMS	Purchased Transportation VOMS	Annual Vehicle Revenue Miles	Annual Vehicle Revenue Hours
Demand Response	50,969	13	0	281,847	26,083
Total	50,969	13	0	281,847	26,083

Metrics	Service Efficiency		Service Effectiveness		
Mode	OE per VRM	OE per VRH	UPT per VRM	UPT per VRH	OE per UPT
Demand Response	\$5.83	\$62.96	0.2	2.0	\$32.22
Total	\$5.83	\$62.96	0.2	2.0	\$32.22

Operating Expenses per Vehicle Revenue Mile Demand Response \$40.00 \$30.00



Unlinked Passenger Trip per Vehicle Revenue Mile



p. 1 of 2

2023 Annual Agency Profile - Semcac (NTD ID 50428)

2023 Funding Breakdown

Summary of Operating Expenses (UE))
---------------------------------	-----	---

Mode

Total

Demand Response

Operating

Expenses

\$1,642,079

\$1,642,079

Sources of Operating Funds Expended

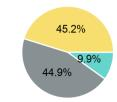
Funds Expended	
Total Operating	\$1,642,079
State Government	\$742,404
Local Government	\$0
Federal Government	\$737,184
Directly Generated	\$162,491

Operating Funding Sources

Directly Generated
Federal Government

Local Government

State Government

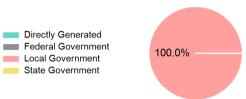


Sources of Capital Funds Expended

Directly Generated	\$0
Federal Government	\$0
Local Government	\$8,100
State Government	\$0

Total Capital Funds Expended \$8,100

Capital Funding Sources



2023 Asset Management

Transit Asset Management (TAM) Tier Tier II TAM Sponsor NTD ID 5R04

Fare

\$0

\$0

Revenues

Metrics

	Average Fleet
Mode	Age in Years
Demand Response	8.5

p. 2 of 2