2023 Annual Agency Profile - City of Berlin (NTD ID 50506)

108 N CAPRON ST Website: https://cityofberlin.net/taxi-service/ **Mailing Address:**

Berlin, WI

6

Revenue Vehicles

Service Vehicles

Facilities

•	_
SARVICA	Consumed
OCI VICE	CONSUME

Annual Unlinked Trips (UPT) 20,781

4

Assets Service Supplied

68,741 8,351

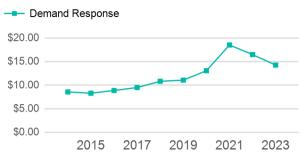
Annual Vehicle Revenue Miles (VRM) Annual Vehicle Revenue Hours (VRH) Vehicles Operated in Maximum Service (VOMS)

Modal Characteristics

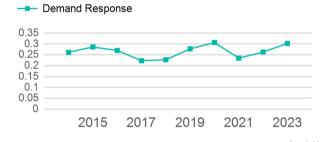
Mode	Annual Unlinked Passenger Trips	Directly Operated VOMS	Purchased Transportation VOMS	Annual Vehicle Revenue Miles	Annual Vehicle Revenue Hours
Demand Response	20,781	0	4	68,741	8,351
Total	20,781	0	4	68,741	8,351

Metrics Service Efficiency		Efficiency	Service Effectiveness		
Mode	OE per VRM	OE per VRH	UPT per VRM	UPT per VRH	OE per UPT
Demand Response	\$4.31	\$35.48	0.3	2.5	\$14.26
Total	\$4.31	\$35.48	0.3	2.5	\$14.26

Operating Expenses per Vehicle Revenue Mile



Unlinked Passenger Trip per Vehicle Revenue Mile



p. 1 of 2

2023 Annual Agency Profile - City of Berlin (NTD ID 50506)

2023 Funding Breakdown

Summary of	Operating	Expenses	(OE)
------------	-----------	-----------------	------

Mode

Total

Demand Response

Operating

Expenses

\$296,301

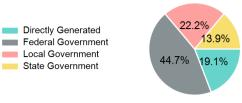
\$296,301

Sources of Operating Funds Expended

Total Operating	\$296 301
State Government	\$41,283
Local Government	\$65,888
Federal Government	\$132,444
Directly Generated	\$56,686
•	



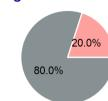
Operating Funding Sources



Capital Funding Sources







Sources of Capital Funds Expended

Directly Generated	\$0
Federal Government	\$54,197
Local Government	\$13,549
State Government	\$0

Total Capital Funds Expended \$67,746

2023 Asset Management

Transit Asset Management (TAM) Tier Tier II **TAM Sponsor NTD ID** 5R06

Fare

\$0

\$0

Revenues

Metrics

Mode	Average Fleet Age in Years
Demand Response	5.3

p. 2 of 2