2023 Annual Agency Profile - Central Community Transit Joint Powers Board (NTD ID 55314)

Mailing Address:

1320 22nd St SW

Website: http://www.cctbus.org

Willmar, MN

Service Consumed

Annual Unlinked Trips (UPT)

196,232

Assets	Service Supplied

Revenue Vehicles 62 **Annual Vehicle Revenue Miles (VRM)** 721,731 **Annual Vehicle Revenue Hours (VRH) Service Vehicles** 45,216 **Facilities** 27

2 **Vehicles Operated in Maximum Service (VOMS)**

Operating Expenses per Vehicle Revenue Mile ■ Bus ■ Demand Response \$30.00 \$25.00 \$20.00 \$15.00 \$10.00 \$5.00 \$0.00 2016 2018 2020 2022

Modal Characteristics

Mode	Annual Unlinked Passenger Trips	Directly Operated VOMS	Purchased Transportation VOMS	Annual Vehicle Revenue Miles	Annual Vehicle Revenue Hours
Demand Response	175,097	21	0	634,882	39,058
Bus	21,135	6	0	86,849	6,158
Total	196,232	27	0	721,731	45,216

Metrics	Service E	Efficiency	Ser	vice Effectivenes	SS
Mode	OE per VRM	OE per VRH	UPT per VRM	UPT per VRH	OE per UPT
Demand Response Bus	\$4.42 \$6.50	\$71.91 \$91.71	0.3 0.2	4.5 3.4	\$16.04 \$26.72
Total	\$4.67	\$74.61	0.3	4.3	\$17.19

Unlinked Passenger Trip per Vehicle Revenue Mile

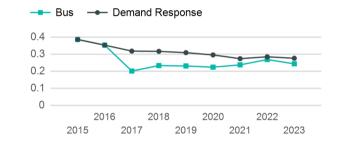
2019

2021

2023

2017

2015



p. 1 of 2

2023 Annual Agency Profile - Central Community Transit Joint Powers Board (NTD ID 55314)

2023 Funding Breakdown

Summary o	f Operating	Expenses	(OE)
-----------	-------------	----------	------

Mode

Bus

Total

Demand Response

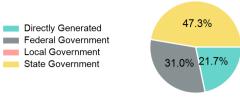
Operating	Fare
Expenses	Revenues
\$2,808,729	\$0
\$564,720	\$0

\$3,373,449

Sources of Operating Funds Expended

Total Operating Funds Expended	\$3,373,449
Local Government State Government	\$0 \$1,597,086
Federal Government	\$1,044,496
Directly Generated	\$731,867

Operating Funding Sources

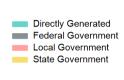


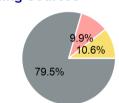
Sources of Capital Funds Expended

Directly Generated	\$0
Federal Government	\$73,600
Local Government	\$9,200
State Government	\$9,828

Total Capital Funds Expended \$92,628

Capital Funding Sources





2023 Asset Management

Transit Asset Management (TAM) Tier Tier II TAM Sponsor NTD ID 5R04

\$0

Metrics

Mode	Average Fleet Age in Years
Demand Response	7.2
Bus	7.2

p. 2 of 2