2023 Annual Agency Profile - Decatur County (NTD ID 70102)

Mailing Address:120 E HALL STWebsite: https://www.dccoks.org/transportation-bus

Revenue Vehicles

Service Vehicles

Facilities

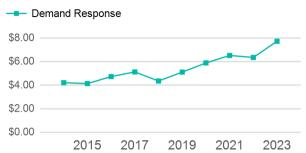
		Service Consumed	
		Annual Unlinked Trips (UPT)	8,854
Assets		Service Supplied	
	2	Annual Vehicle Revenue Miles (VRM)	13,299
		Annual Vehicle Revenue Hours (VRH)	2,058
		Vehicles Operated in Maximum Service (VOMS)	2

Modal Characteristics

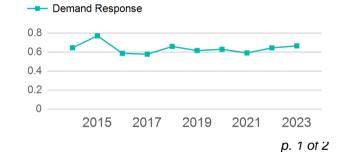
Revenue Hours	
2,058	
2,058	
	Hours 2,058

Metrics	Service E	Efficiency	Ser	vice Effectiveness	SS
Mode	OE per VRM	OE per VRH	UPT per VRM	UPT per VRH	OE per UPT
Demand Response	\$5.14	\$33.23	0.7	4.3	\$7.72
Total	\$5.14	\$33.23	0.7	4.3	\$7.72

Operating Expenses per Vehicle Revenue Mile



Unlinked Passenger Trip per Vehicle Revenue Mile



2023 Annual Agency Profile - Decatur County (NTD ID 70102)

2023 Funding Breakdown

Summary of Operating Expenses (UE))
---------------------------------	-----	---

Mode

Total

Demand Response

Operating

Expenses

\$68,396

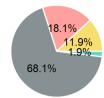
\$68,396

Sources of Operating Funds Expended

Directly Generated	\$1,328
Federal Government	\$46,587
Local Government	\$12,362
State Government	\$8,119
Total Operating Funds Expended	\$68,396

Operating Funding Sources





Capital Funding Sources



Directly Generated	\$0
Federal Government	\$0
Local Government	\$0
State Government	\$0
Total Capital Funds Expended	\$0

Directly Generated Federal Government Local Government State Government

2023 Asset Management

Transit Asset Management (TAM) Tier Tier II TAM Sponsor NTD ID 7R02

Fare

\$0

\$0

Revenues

Metrics

	Average Fleet
Mode	Age in Years
Demand Response	7.0

p. 2 of 2