2023 Annual Agency Profile - Mineral County Pioneer Council, Inc. (NTD ID 80173)

Mailing Address:106 MORGAN LNWebsite: http://www.mcpioneercouncil.com/

SUPERIOR, MT

Revenue Vehicles

Service Vehicles

Facilities

Annual Unlinked Trips (UPT) 960

4

Assets
Service Supplied

4 Annual Vehicle Revenue Miles (VRM) 16,563
Annual Vehicle Revenue Hours (VRH) 730

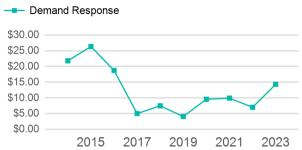
Vehicles Operated in Maximum Service (VOMS)

Modal Characteristics

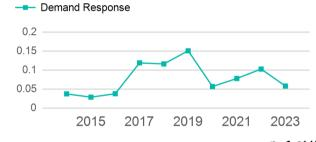
Mode	Annual Unlinked Passenger Trips	Directly Operated VOMS	Purchased Transportation VOMS	Annual Vehicle Revenue Miles	Annual Vehicle Revenue Hours
Demand Response	960	4	0	16,563	730
Total	960	4	0	16.563	730

Metrics	Service E	Service Efficiency		Service Effectiveness		
Mode	OE per VRM	OE per VRH	UPT per VRM	UPT per VRH	OE per UPT	
Demand Response	\$0.83	\$18.84	0.1	1.3	\$14.33	
Total	\$0.83	\$18.84	0.1	1.3	\$14.33	

Operating Expenses per Vehicle Revenue Mile



Unlinked Passenger Trip per Vehicle Revenue Mile



p. 1 of 2

2023 Annual Agency Profile - Mineral County Pioneer Council, Inc. (NTD ID 80173)

2023 Funding Breakdown

Summary of Operating Expenses (C

Mode

Total

Demand Response

Operating

Expenses

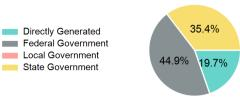
\$13,755

\$13,755

Sources of Operating Funds Expended

Total Operating Funds Expended	\$13,755
Local Government	\$0
State Government	\$4,872
Directly Generated	\$2,704
Federal Government	\$6,179

Operating Funding Sources



Capital Funding Sources



Fare

Revenues

Sources of Capital Funds Expended

Directly Generated Federal Government Local Government State Government

2023 Asset Management

Transit Asset Management (TAM) Tier Tier II

TAM Sponsor NTD ID

8R02

Metrics

B41 -	Average Fleet
Mode	Age in Years
Demand Response	6.0

p. 2 of 2