# 2023 Annual Agency Profile - Community Transit of Watertown/Sisseton, Inc. (NTD ID 88297)

**Mailing Address:** 

**Revenue Vehicles** 

**Service Vehicles** 

**Facilities** 

**205 1ST AVE NE** 

Website: http://www.communitytransitws.com/

WATERTOWN, SD

9

Convios	Consumed
Sel vice	Consumed

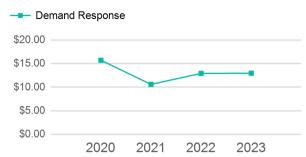
**Annual Unlinked Trips (UPT)** 

182,624

# **Operating Expenses per Vehicle Revenue Mile**

Assets		Service Supplied	
	58	Annual Vehicle Revenue Miles (VRM)	747,028
	2	Annual Vehicle Revenue Hours (VRH)	58,426



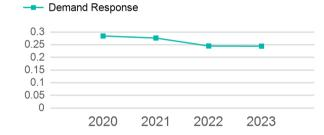


### **Modal Characteristics**

Mode	Annual Unlinked Passenger Trips	Directly Operated VOMS	Purchased Transportation VOMS	Annual Vehicle Revenue Miles	Annual Vehicle Revenue Hours
Demand Response	182,624	58	0	747,028	58,426
Total	182,624	58	0	747,028	58,426

Metrics	Service Efficiency		Service Effectiveness		
Mode	OE per VRM	OE per VRH	UPT per VRM	UPT per VRH	OE per UPT
Demand Response	\$3.17	\$40.50	0.2	3.1	\$12.96
Total	\$3.17	\$40.50	0.2	3.1	\$12.96

### Unlinked Passenger Trip per Vehicle Revenue Mile



p. 1 of 2

# 2023 Annual Agency Profile - Community Transit of Watertown/Sisseton, Inc. (NTD ID 88297)

# 2023 Funding Breakdown

Summary	of	Operating Expenses	(OE)
---------	----	--------------------	------

Mode

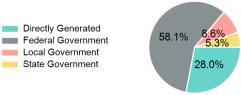
**Total** 

**Demand Response** 

## **Sources of Operating Funds** Expended

Total Operating Funds Expended	\$2,366,199
Federal Government Local Government State Government	\$1,374,308 \$202,954 \$125,326
Directly Generated	\$663,611

### **Operating Funding Sources**



#### \$0 \$2,366,199 \$2,366,199 **\$0**

Operating

**Expenses** 

# **Sources of Capital Funds Expended**

Directly Generated	\$0
Federal Government	\$638,159
Local Government	\$159,540
State Government	\$0

#### Directly Generated Federal Government Local Government State Government



**Total Capital Funds Expended** \$797,699

## **2023 Asset Management**

**Transit Asset Management (TAM) Tier** Tier II **TAM Sponsor NTD ID** 8R04

Fare

Revenues

### **Metrics**

Mode	Average Fleet Age in Years
Demand Response	5.9

p. 2 of 2