2023 Annual Agency Profile - City of Cerritos (NTD ID 90259)

Mailing Address: 12700 CENTER COURT DR S

Website: www.cerritostransit.com

16

CERRITOS, CA

Geographic Coverage	Service Consumed
---------------------	------------------

Los Angeles--Long Beach--

Anaheim, CA Annual Unlinked Trips (UPT) 36,805

Service Area Population 49,578

Service Area Sq. Miles 9

Other Areas Served:

Primary Urbanized/Rural Area

Assets Service Supplied

Revenue Vehicles18Annual Vehicle Revenue Miles (VRM)139,354Service VehiclesAnnual Vehicle Revenue Hours (VRH)10,543

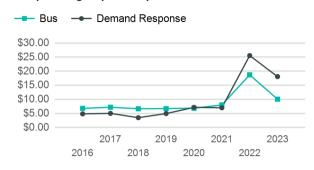
Facilities Vehicles Operated in Maximum Service (VOMS)

Modal Characteristics

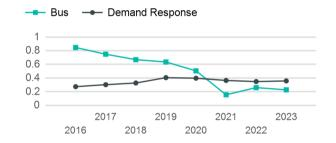
Mode	Annual Unlinked Passenger Trips	Directly Operated VOMS	Purchased Transportation VOMS	Annual Vehicle Revenue Miles	Annual Vehicle Revenue Hours
Bus	22,500	0	6	99,328	7,779
Demand Response	14,305	0	10	40,026	2,764
Total	36,805	0	16	139,354	10,543

Metrics	Service E	Efficiency	Serv	vice Effectivenes	SS
Mode	OE per VRM	OE per VRH	UPT per VRM	UPT per VRH	OE per UPT
Bus Demand Response	\$10.06 \$18.07	\$128.39 \$261.72	0.2 0.4	2.9 5.2	\$44.39 \$50.57
Total	\$12.36	\$163.35	0.3	3.5	\$46.79

Operating Expenses per Vehicle Revenue Mile



Unlinked Passenger Trip per Vehicle Revenue Mile



p. 1 of 2

2023 Annual Agency Profile - City of Cerritos (NTD ID 90259)

2023 Funding Breakdown

Funds Expended

Summary of Operating Expenses (OE)

Mode

Demand Response

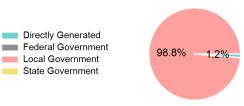
Bus

Total

Sources of Operating Funds Expended

Directly Generated	\$22,712
Federal Government	\$0
Local Government	\$1,797,177
State Government	\$0
Total Operating	\$1.819.889

Operating Funding Sources



Capital Funding Sources



Sources of Capital Funds Expended

Directly Generated	\$0
Federal Government	\$0
Local Government	\$0
State Government	\$0
Total Capital Funds Expended	\$0

Directly Generated Federal Government Local Government State Government

2023 Asset Management

Transit Asset Management (TAM) Tier Tier II

TAM Sponsor NTD ID

A0003

Metrics

Mode	Average Fleet Age in Years
Bus	13.5
Demand Response	0.0

p. 2 of 2