2023 Annual Agency Profile - Modoc Transportation Agency (NTD ID 91008)

Mailing Address: 108 S MAIN ST Website: http://sagestage.com/

ALTURAS, CA

•	<u> </u>
SARVICA	Consumed
JEI VICE	CONSUME

Annual Unlinked Trips (UPT) 10,721

0,721 Op

3

Assets

Revenue Vehicles

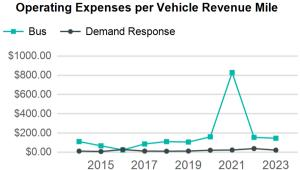
Service Vehicles

Facilities

Service Supplied

10 Annual Vehicle Revenue Miles (VRM) 110,345
Annual Vehicle Revenue Hours (VRH) 6,847

Vehicles Operated in Maximum Service (VOMS)

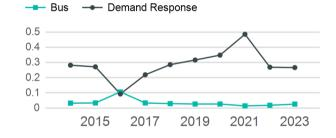


Modal Characteristics

Mode	Unlinked Passenger Trips	Directly Operated VOMS	Purchased Transportation VOMS	Annual Vehicle Revenue Miles	Vehicle Revenue Hours
Demand Response	8,697	0	2	32,639	4,220
Bus	2,024	0	1	77,706	2,627
Total	10,721	0	3	110,345	6,847

Metrics	Service E	Efficiency	Ser	vice Effectivenes	SS
Mode	OE per VRM	OE per VRH	UPT per VRM	UPT per VRH	OE per UPT
Demand Response Bus	\$6.16 \$3.80	\$47.66 \$112.44	0.3 0.0	2.1 0.8	\$23.13 \$145.94
Total	\$4.50	\$72.52	0.1	1.6	\$46.31

Unlinked Passenger Trip per Vehicle Revenue Mile



p. 1 of 2

2023 Annual Agency Profile - Modoc Transportation Agency (NTD ID 91008)

2023 Funding Breakdown

Summary of Operating Expenses (OE)

Mode

Bus

Total

Demand Response

Operating

Expenses

\$201.133

\$295,384

\$496,517

Fare

\$0

\$0

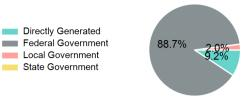
\$0

Revenues

Sources of Operating Funds Expended

\$496,517
\$10,065 \$0
\$45,904 \$440,548

Operating Funding Sources



Capital Funding Sources



\$0 State Government **Total Capital Funds Expended** \$0

2023 Asset Management

Transit Asset Management (TAM) Tier Tier II **TAM Sponsor NTD ID**

Metrics

Mode	Average Fleet Age in Years
Demand Response	7.4
Bus	7.4

p. 2 of 2